Fund Update



Lifestages Investment Funds Lifestages Australasian Equity Portfolio for the quarter ended 31 December 2023

This fund update was first made publicly available 13 February 2024

What is the purpose of this update?

This document tells you how the Lifestages Australasian Equity Portfolio has performed and what fees were charged. The document will help you to compare the fund with other funds. Funds Administration New Zealand Limited prepared this update in accordance with the Financial Markets Conduct Act 2013. This information is not audited and may be updated.

Description of this fund

The fund aims to achieve capital growth and returns over the longterm through investing primarily in a broad spread of New Zealand and Australian equities. The fund offers a multimanager approach to equity investing.

Total value of the fund	\$10,710,212
The date the fund started	17 November 2004

How has the fund performed?

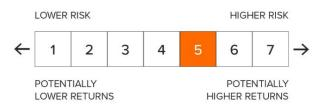
	Average over past five years	Past year
Annual return (after deductions for charges and tax)	5.14%	2.80%
Annual return (after deductions for charges but before tax)	5.76%	3.62%
Market index annual return (reflects no deductions for charges and tax)	7.22%	5.01%

The market index annual return is based on a composite index, calculated using the target investment mix weightings of the underlying market indices that the fund invests into. The benchmark indices used for each asset class are defined in the Statement of Investment Policy and Objectives (SIPO).

Additional information about the market index is available in the SIPO on the offer register (search for Lifestages Investment Funds) at **www.disclose-register.companiesoffice.govt.n**z.

What are the risks of investing?

Risk indicator for the Lifestages Australasian Equity Portfolio:



The risk indicator is rated from 1 (low) to 7 (high). The rating reflects how much the value of the fund's assets goes up and down. A higher risk generally means higher potential returns over time, but more ups and downs along the way.

To help you clarify your own attitude to risk, you can seek financial advice or work out your risk profile at

www.sorted.org.nz/tools/investor-profiler.

Note that even the lowest category does not mean a risk-free investment, and there are other risks that are not captured by this rating.

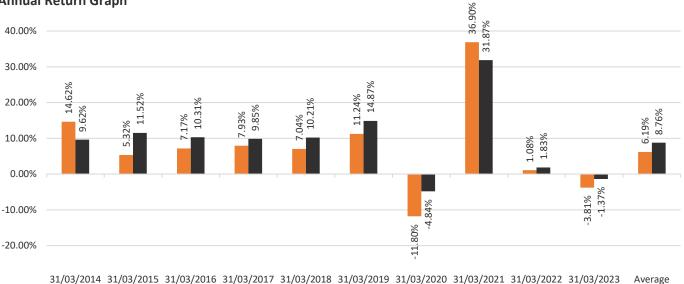
This risk indicator is not a guarantee of a fund's future performance. The risk indicator is based on the returns data for the past 5 years. While risk indicators are usually relatively stable, they do shift from time to time. The risk indicator will continue to be updated in future fund updates.

See the product disclosure statement (PDS) for more information about the risks associated with investing in this fund.

Lifestages is an operating division of Funds Administration New Zealand Limited ("FANZ"). FANZ is a wholly owned subsidiary of Southland Building Society, operating as "SBS Bank".



Annual Return Graph



■ Lifestages Australasian Equity Portfolio ■ Market index annual return

Annual Return

This shows the return after fund charges and tax for each of the last 10 years ending 31 March. The last bar shows the average annual return for the last 10 years, up to 31 December 2023.

This does not tell you how the fund will perform in the future. Important:

Returns in this update are after tax at the highest prescribed investor rate (PIR) of tax for an individual New Zealand resident. Your tax may be lower.

What fees are investors charged?

Investors in the Lifestages Australasian Equity Portfolio are charged fund charges. In the year to 31 March 2023 these were:

5	6 of net asset value
Total fund charges (estimated) ²	1.55%
Which are made up of -	
Total management and administration charge	s 1.55%
Including -	
Manager's basic fee	1.11%
Other management and administration charges $^{\rm 3}$	0.44%
Total performance-based fees	0.00%

Other Charges	Dollar amount per investor
Other charges	\$0.00

The percentage shown for the 'Other management and administration charges' includes an estimate of the fees and expenses incurred in the underlying funds in which the fund invests.

Investors may also be charged individual action fees for specific actions or decisions (for example, for withdrawing from or switching funds). See the 'Other Material Information' document for the Lifestages KiwiSaver Scheme on the offer register (www.discloseregister.companiesoffice.govt.nz) for more information about those fees.

Small differences in fees and charges can have a big impact on your investment over the long term.

Example of how this applies to an investor

Hayley had \$10,000 in the fund at the start of the year and did not make any further contributions. At the end of the year, Hayley received a return after fund charges were deducted of \$362 (that is 3.62% of her initial \$10,000). This gives Hayley a total return after tax of \$280.00 for the year.

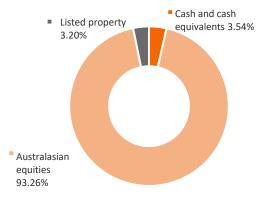
Lifestages is an operating division of Funds Administration New Zealand Limited ("FANZ"). FANZ is a wholly owned subsidiary of Southland Building Society, operating as "SBS Bank".



What does the fund invest in?

This shows the types of assets that the fund invests in.

Actual investment mix



Target investment mix

Asset type	Allocation
Cash and cash equivalents	5.00%
Australasian equities	95.00%

Top 10 investments

Name	Percentage of fund net assets	Туре	Country	Credit rating (if applicable)
1 Dimensional Australian Sustainability PIE Fund	14.27%	Australasian equities	AU	
² Harbour Sustainable NZ Shares Fund	9.41%	Australasian equities	NZ	
³ Spark New Zealand Limited	6.89%	Australasian equities	NZ	
⁴ Fisher & Paykel Healthcare Corp Ltd	6.40%	Australasian equities	NZ	
5 Meridian Energy Limited	6.10%	Australasian equities	NZ	
6 EBOS Group Limited Ordinary Shares	4.64%	Australasian equities	NZ	
⁷ CSL Limited	4.33%	Australasian equities	AU	
8 Auckland International Airport Limited	4.31%	Australasian equities	NZ	
9 Cash Deposit (ANZ Bank)	4.17%	Cash and cash equivalents	NZ	
10 Infratil Limited	4.01%	Australasian equities	NZ	

The top 10 investments make up 64.53% of the net asset value of the fund.

Currency hedging

As at 31 December 2023 the fund has an exposure to foreign currency assets of 21.16%, of which 0.00% was hedged back to NZD. This means the fund's foreign currency exposure is 21.16%. More information on our currency hedging policy can be found in the SIPO on our website www.lifestages.co.nz/lifestages-investment-funds.



Key personnel

This shows the directors and employees who have the most influence on the investment decisions of the fund.

Name	Current position	Time in current position	Previous or other position	Time in previous or other position
Phil Ellison	Non-executive Director / Investment Committee member	1 years and 5 months	Founder and CEO, Finance Now Ltd	22 years and 1 months
Martin Pike	Head of Investments	8 years and 3 months	National Manager, Investment Product & Services, AMP Financial Services	2 years and 4 months
Morne Redgard	Chief Executive Officer, Funds Adminstration New Zealand	0 years and 7 months	Chief Customer Officer, Kiwi Wealth Ltd	1 years and 8 months
Mike Skilling	Non-executive Director / Investment Committee chairperson	7 years and 7 months	GM Business Financial Services & Private Banking, BNZ	8 years and 0 months
Derek Young	Chief Operating Officer	0 years and 5 months	Executive Director, Funds Administration New Zealand Ltd	19 years and 1 months

Further information

You can also obtain this information, the PDS for Lifestages Australasian Equity Portfolio, and some additional information from the offer register at www.disclose-register.companiesoffice.govt.nz.

Notes

¹ Note that market indices reflect no deduction for charges and tax.

² Includes GST.

³ This covers expenses incurred in running the fund (e.g. accounting, audit, and regulatory compliance costs). This also covers the Supervisor's annual fee (for the services it provides) and an estimate of fees and expenses incurred by the underlying funds. Our estimates are made on the basis of reasonable assumptions about the ongoing level of fees and costs expected to be charged (taking into account the actual fees and costs as a percentage of average net asset value that were charged for the most recent scheme year). These fees are deducted from, and reflected in the unit price of the fund.

Contact information

Phone	0800 727 2265
Email	contact@lifestages.co.nz
Web	www.lifestages.co.n

