# **Investment Update**

Lifestages KiwiSaver Scheme

Lifestages Auto Option age 0 - 34 for the quarter ended 31 March 2017

This investment update was first made publicly available 03 May 2017



#### What is the purpose of this update?

This document tells you how the Lifestages Auto Option age o -34 has performed and what fees were charged. The document will help you to compare the investment option with other investment options and funds. Funds Administration New Zealand Limited prepared this update in accordance with the Financial Markets Conduct Act 2013. This information is not audited and may be updated.

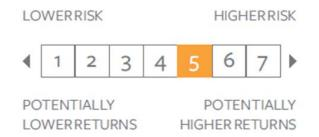
#### Description of this investment option

This life cycle investment stage is 100% invested in the Lifestages High Growth Fund, which is regarded as providing appropriate levels of risk and return for a person aged 0-34.

Total value of the investment option	\$5,497,967
Number of members in the investment option	850
The date the investment option started	14 October 2015

# What are the risks of investing?

Risk indicator for the Lifestages Auto Option age 0 - 34:



The risk indicator is rated from 1 (low) to 7 (high). The rating reflects how much the value of the investment option's assets goes up and down. A higher risk generally means higher potential returns over time, but more ups and downs along the way.

To help you clarify your own attitude to risk, you can seek financial advice or work out your risk profile at www.sorted.org.nz/tools/investor-kickstarter.

Note that even the lowest category does not mean a risk-free investment, and there are other risks that are not captured by this rating.

This risk indicator is not a guarantee of an investment option's future performance. The risk indicator is based on the returns data for the past 5 years. While risk indicators are usually relatively stable, they do shift from time to time. The risk indicator will continue to be updated in future investment updates.

See the product disclosure statement (PDS) for more information about the risks associated with investing in this investment option.

# How has the investment option performed?

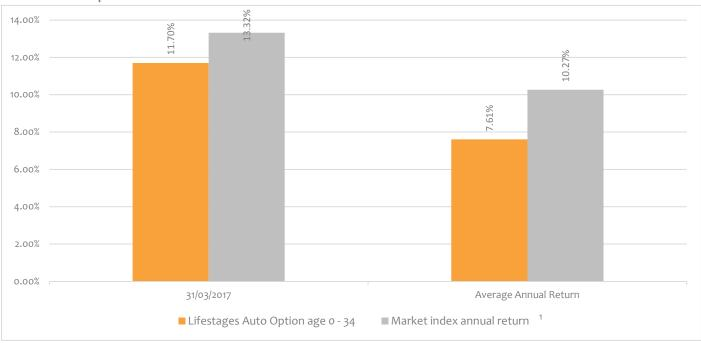
	Past year
Annual return	11.70%
(after deductions for charges and tax)	11.70%
Annual return	12.82%
(after deductions for charges but before tax)	12.02/6
Market index annual return	13.32%
(reflects no deductions for charges and tax)	1)00)2/0

The market index annual return is based on a composite index, calculated using the target investment mix weightings of the underlying market indices that the investment option invests into. The benchmark indices used for each asset class are defined in the Statement of Investment Policy and Objectives (SIPO).

Additional information about the market index is available in the SIPO on the offer register (search for Lifestages KiwiSaver) at www.companiesoffice.govt.nz/disclose.



#### **Annual Return Graph**



This shows the return after fund charges and tax for each year ending 31 March since the investment option started. The last bar shows the average annual return since the investment option started, up to 31 March 2017.

**Important:** This does not tell you how the investment option will perform in the future.

Returns in this update are after tax at the highest prescribed investor rate (PIR) of tax for an individual New Zealand resident. Your tax may be lower.

# What fees are investors charged?

Investors in the Lifestages Auto Option age 0 - 34 are charged fund charges. In the year to 31 March 2016 these were:

	% of net asset value
Total fund charges (estimated) <sup>2</sup>	1.41%
Which are made up of -	
Total management and administration charges	1.41%
Including -	
Manager's basic fee	0.85%
Other management and administration charges <sup>3</sup>	0.56%
Total performance-based fees	0.00%
all of	- N
Other Charges	Dollar amount per investor
Member fee	\$24.00

The percentage shown for the 'Other management and administration charges' includes an estimate of the fees and expenses incurred in the underlying funds in which the investment option invests.

Investors may also be charged individual action fees for specific actions or decisions (for example, for withdrawing from or switching funds). See the 'Other Material Information' document for the Lifestages KiwiSaver Scheme on the offer register (www.companiesoffice.govt.nz/disclose) for more information about those fees.

Small differences in fees and charges can have a big impact on your investment over the long term.

#### Example of how this applies to an investor

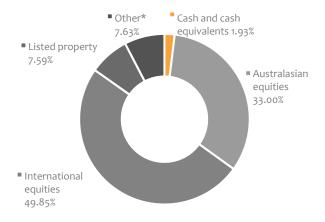
Hayley had \$10,000 in the investment option at the start of the year and did not make any further contributions. At the end of the year, Hayley received a return after fund charges were deducted of \$1,282 (that is 12.82% of her initial \$10,000). Hayley also paid \$24.00 in other charges. This gives Hayley a total return after tax of \$1,146.00 for the year.



# What does the investment option invest in? 4

This shows the types of assets that the investment option invests in.

#### Actual investment mix



#### Target investment mix

Asset type	Allocation
Cash and cash equivalents	2.00%
Australasian equities	33.00%
International equities	50.00%
Listed property	7.50%
Other*	7.50%

### Top 10 investments

10	pp 10 investments	Danconto do of	Torre	County	Cuadit
	Name	Percentage of fund net assets	Туре	Country	Credit rating (if applicable)
1	Dimensional Global Sustainability Trust – NZD Hedged Class Units	25.94%	International equities	AU	
2	BlackRock Screened Wholesale Indexed International Equity Fund (Class E2 Units)	23.98%	International equities	AU	
3	Harbour NZ Equity Advanced Beta Fund	16.59%	Australasian equities	NZ	
4	Dimensional Australian Core Equity Trust	8.23%	Australasian equities	AU	
5	BlackRock Wholesale Indexed Australian Equity Fund	8.22%	Australasian equities	AU	
6	Vanguard Global Infrastructure Index Fund	7.64%	Other*	AU	
7	Vanguard International Property Securities Index Fund	7.60%	Listed property	AU	
8	Cash Deposit (ANZ Bank)	1.93%	Cash and cash equivalents	NZ	

The top 10 investments make up 100.13% of the net asset value of the Lifestages fund invested in.

#### **Currency hedging**

Currency hedging can apply to some of the asset classes this investment option invests in. The level of currency hedging for foreign assets is managed to a target of 50% for international equities and 0% for the other foreign assets. This may change over time depending on the Manager's view of the relative strength (or weakness) of the New Zealand dollar.

Additional information about the hedging policy can be found in the SIPO which is available on the Disclose offer register at www.companiesoffice.govt.nz/disclose.

<sup>\*</sup>Other includes infrastructure assets.



# Key personnel

This shows the directors and employees who have the most influence on the investment decisions of the investment option.

Name	Current position	Time in current position	Previous or other position	Time in previous or other position
Graham Duston	Investment Committee member	15 years and 6 months	Chief Executive Officer, Funds Administration New Zealand Ltd (current)	15 years and 6 months
Martin Pike	Investment Strategist	1 years and 7 months	National Manager, Investment Product & Services, AMP Financial Services	2 years and 4 months
Mike Skilling	Independent Director / Investment Committee chairperson	o years and 10 months	GM Business Financial Services & Private Banking, BNZ	8 years and o months
Jeffrey Walker	FANZ Chairman	15 years and 6 months	Managing Partner, Jeff Walker & Cleland Murdoch Lawyers (current)	17 years and 9 months
Derek Young	Investment Committee member	12 years and 9 months	Executive Director, Funds Administration New Zealand Ltd (current)	12 years and 9 months

# **Further information**

You can also obtain this information, the PDS for Lifestages KiwiSaver Scheme, and some additional information from the offer register at www.companiesoffice.govt.nz/disclose.

#### Notes

- <sup>1</sup> Note that market indices reflect no deduction for charges and tax.
- <sup>2</sup> As the investment option started on 14 October 2015, annual fund charges of the investment option for the year to 31 March 2016 are not available. The charges reflect the fees disclosed in the PDS instead.
- 3 This covers expenses incurred in running the fund invested in (e.g. accounting, audit, and regulatory compliance costs). This also covers the Supervisor's annual fee (for the services it provides) and an estimate of fees and expenses incurred by the underlying funds. Our estimates are made on the basis of reasonable assumptions about the ongoing level of fees and costs expected to be charged (taking into account the actual fees and costs as a percentage of average net asset value that were charged for the most recent scheme year). These fees are deducted from, and reflected in the unit price of the Lifestages fund invested in.
- 4 The investment option invests 100% in the Lifestages High Growth Fund. The actual investment mix, target investment mix, top 10 investments and currency hedging all reflect the assets invested in the Lifestages High Growth Fund.

# **Contact information**

Phone 0800 727 2265

Email contact@lifestages.co.nz
Web <a href="https://lifestages.co.nz/">https://lifestages.co.nz/</a>

